

## Board of Directors Meeting November 19, 2024





## Pledge of Allegiance

I pledge allegiance to the flag of the United States of America, and to the republic for which it stands, one nation under God, indivisible, with liberty and justice for all.

## Pledge of Allegiance to the Texas Flag

Honor the Texas flag; I pledge allegiance to thee, Texas, one state under God, one and indivisible.

# Agenda Item 2: Public Comment



## Agenda Item 3: **Consider Approval of the Minutes from the Meeting Held on October 15, 2024**



Item 4: Consider Approval of Consent Agenda



- Consider Approval of Change in Calculation of Retainage with BAR Constructors, Inc. for Integrated Pipeline Lake Palestine Pump Station Intake and Wetwell Project
- Consider Approval of Purchase from Northwest Pipe Company for Replacement and Inventory Pipe Segments for the Richland-Chambers and Cedar Creek Pipelines
- Consider Approval for Extension of Professional Services Agreement with Willis Towers Watson Insurance Services West, Inc. for Rolling Owner Controlled Insurance Program Broker Administrator Services Contract
- Consider Approval of Contract with Thompson Safety for First-Aid and Emergency Safety Equipment Inspection and Replacement
- Consider Approval of Contract to Provide Stop Loss Coverage for Health Insurance

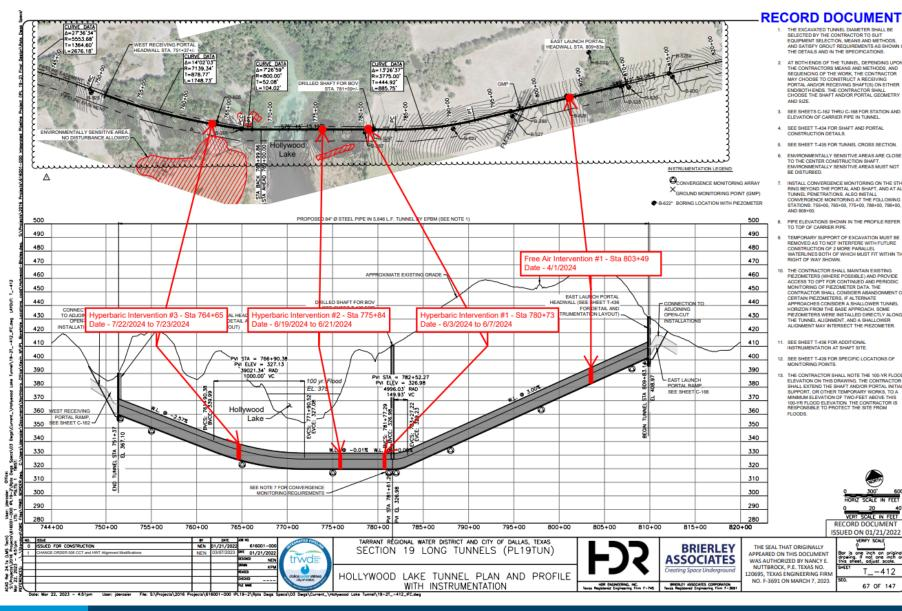




# Item 5: Consider Approval of Change Order with Traylor Sundt Joint Venture for an Increase in Allowance Item A-7 Base Project Interventions of the Integrated Pipeline Project

Ed Weaver, IPL Program Manager

## **IPL Hollywood Lake Tunnel – Tunnel Boring Machine (TBM) Interventions**



#### Total of Nine TBM Interventions were Performed on Cedar Creek and Hollywood Lake Tunnels –

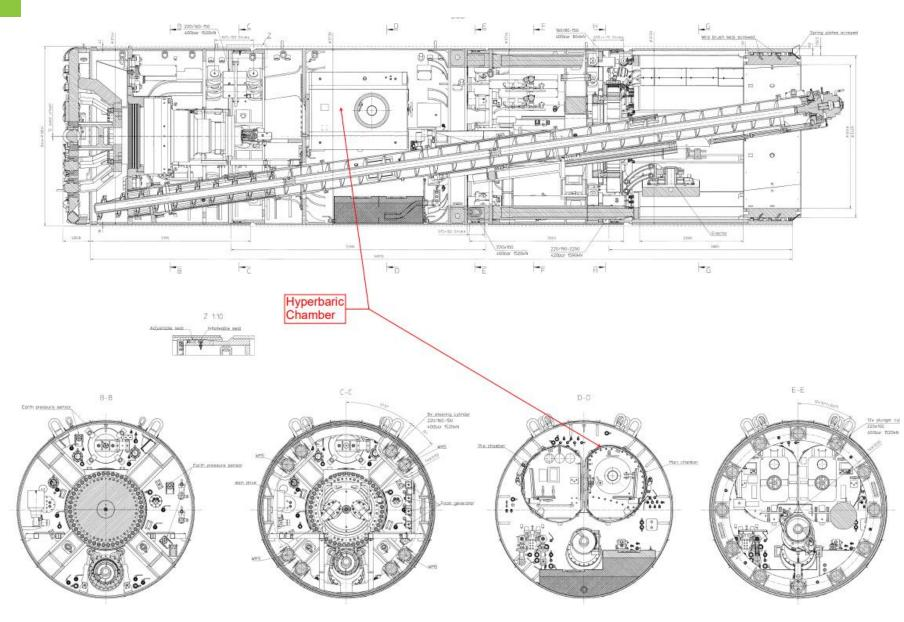
5 Free Air Interventions on the Cedar Creek Tunnel.

1 Free Air and 3 Hyperbaric Interventions on the Hollywood Lake Tunnel

Typically, 15 minutes to pressure up chamber and equalize with face, 4 hours of work time and 1.5 to 2 hours to de-compress.



## **IPL Hollywood Lake Tunnel – Tunnel Boring Machine (TBM) Interventions**



Hyperbaric Intervention -- Air pressure is introduced into the working chamber of the TBM slightly higher than the opposing ground/water pressure resulting in a pressurized space or hyperbaric environment that allows workers to perform routine inspections, maintenance, and repairs under TBM face working pressure (oxygenhealthsystems.com).





## **IPL Hollywood Lake Tunnel – Tunnel Boring Machine (TBM) Interventions**



**Entering Hyperbaric Chamber** 

**Inspecting Cutter Tooling** 


Worn Cutter Tooling





Item 6: Consider Approval of Contract Amendment with Freese and Nichols, Inc. for Aquifer Storage and Recovery Demonstration Well - Surface Facilities Zachary Huff, Water Resources Engineering Director

## **Aquifer Storage and Recovery (ASR) Demonstration Well**



## **ASR Demonstration Well - Project Objectives** Managing Risks – Improving Assumptions

#### **Confidence Level**

Capital Cost?			Mostly Known	
Operational Cost?	Unknown			
Water Quality / Aquifer C	ality / Aquifer Compatibility?		Outlook is Positive	
Suitability of other Aquifer Depths?			Known	
Storage and Recovery Rates?		Out	look is Positive	
Volume Stored?	Ur			Unknown
Duration Stored?	Unknown			
Return on Investment?	t?		N	lostly Unknown

trwd


Invested Costs ~\$5M

Future Costs to Finish ~\$6.3M

# Item 7: Consider Approval of Change Order with Hydro Resources Mid-Continent, Inc. for Aquifer Storage and Recovery Well Demonstration Study - Well Drilling Project

Zachary Huff, Water Resources Engineering Director

## **Aquifer Storage and Recovery (ASR) Demonstration Well**



## Item 8: Consider Approval of Contract with Kelm Engineering for Vibration Analysis Support Services

Jason Gehrig, Infrastructure Engineering Director

## Kelm Vibration Analysis Services



<b>TRWD</b> Vibration S	everity Chart
-------------------------	---------------

Severity	Action	ISO 10816-7 Zone	ISO 10816-7 Description	
1	No action required	A	Newly commissioned	
2	Followup action recommended (alarm or monitoring method changes)		machines in preferred operating range	
3	Continue operation if required. Place on Watchlist.	В	Unresticted long-term operation in allowable operating range	
4	Emergency operation only. Place on Watchlist. Plan corrective action.	С	Limited Operation	
5	Remove from service immediately. Pursue corrective action prior to operating.	D	Risk of Damage	





# Item 9: Consider Approval of Change Order with BAR Constructors, Inc. for the Kennedale Balancing Reservoir Yard Piping, Inlet and Outlet Modification Project

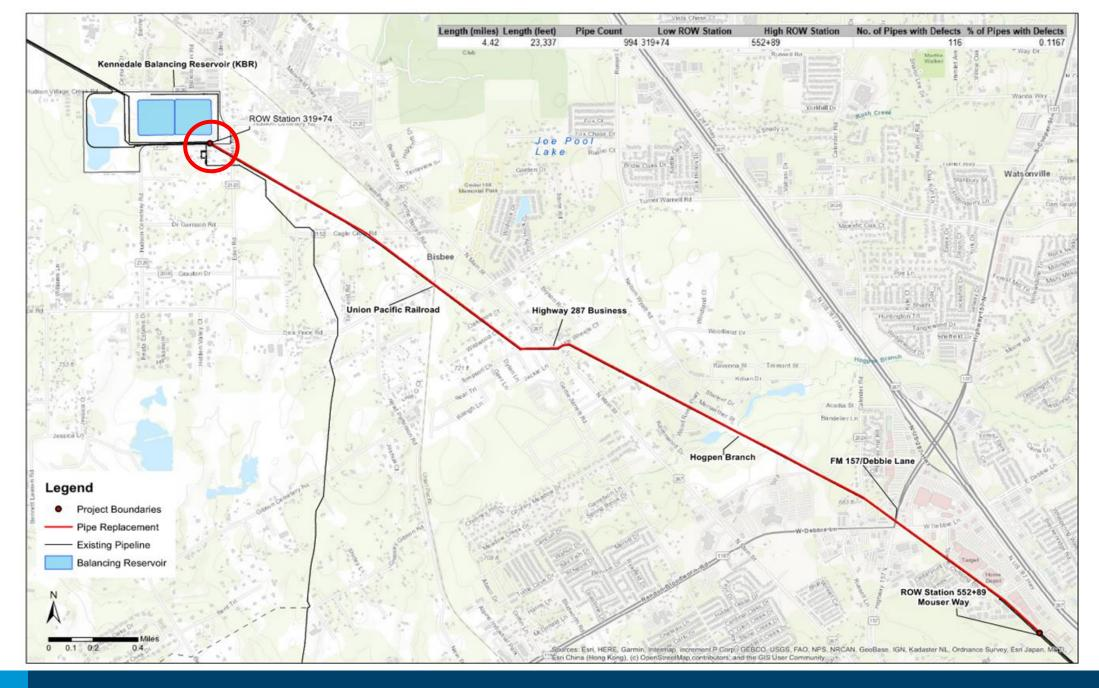
Jason Gehrig, Infrastructure Engineering Director

#### **Kennedale Balancing Reservoir Yard Piping, Inlet and Outlet Modifications** 120-inch x 72-inch Tee Change Order




























# Item 10: Consider Approval of Amendments to Downtown Tax Increment Financing (TIF 3) and Lancaster Tax Financing (TIF 8)

Linda Christie, Government Affairs Director

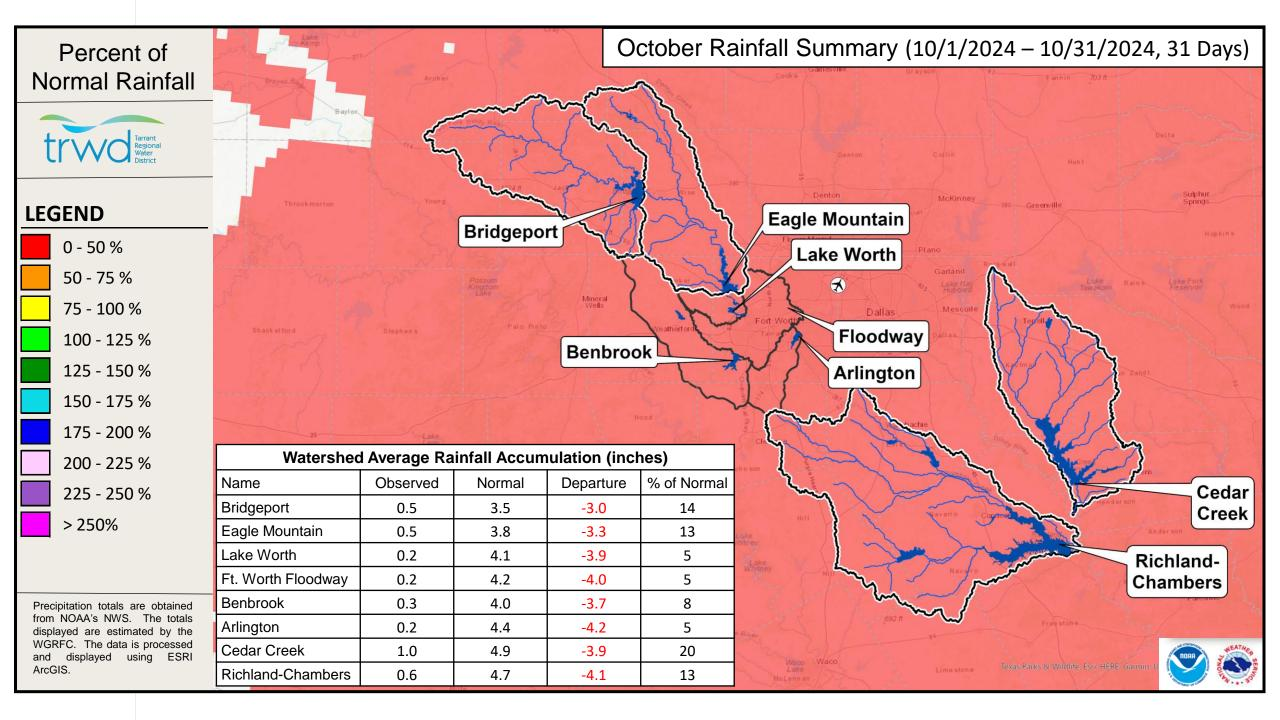
## Item 11: Consider Board Appointments for Tax Increment Financing Districts

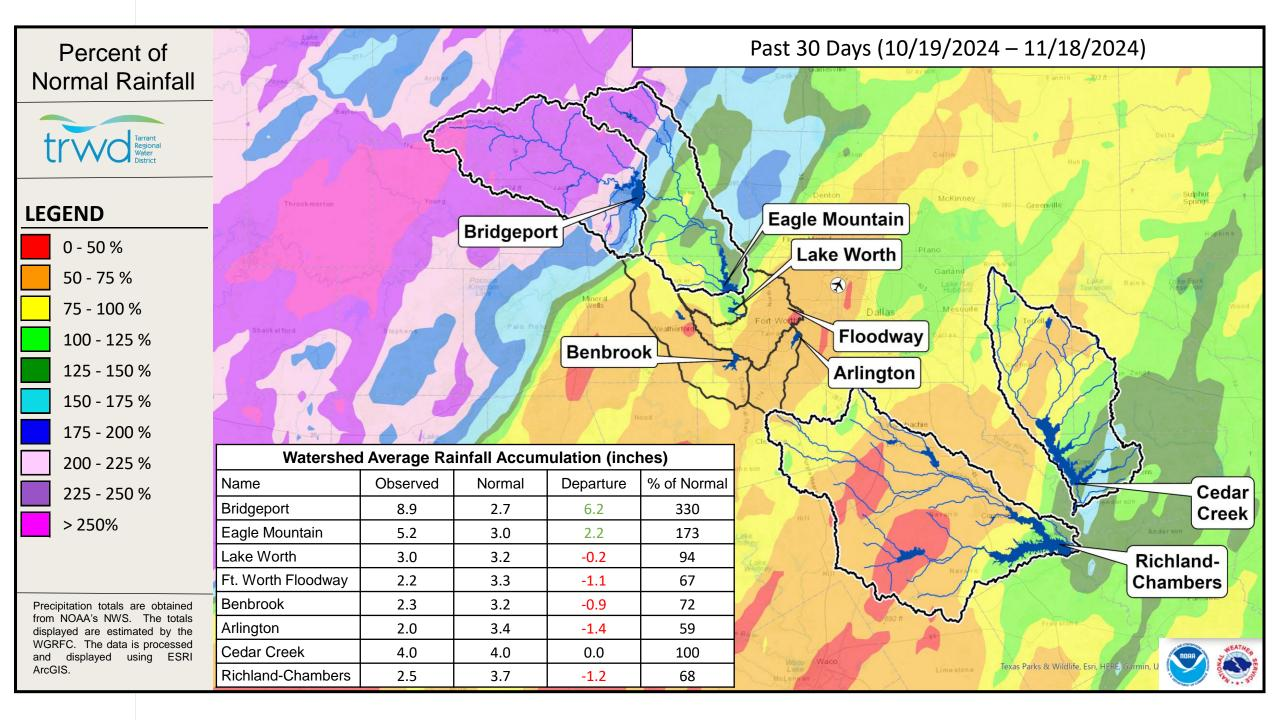
Linda Christie, Government Affairs Director

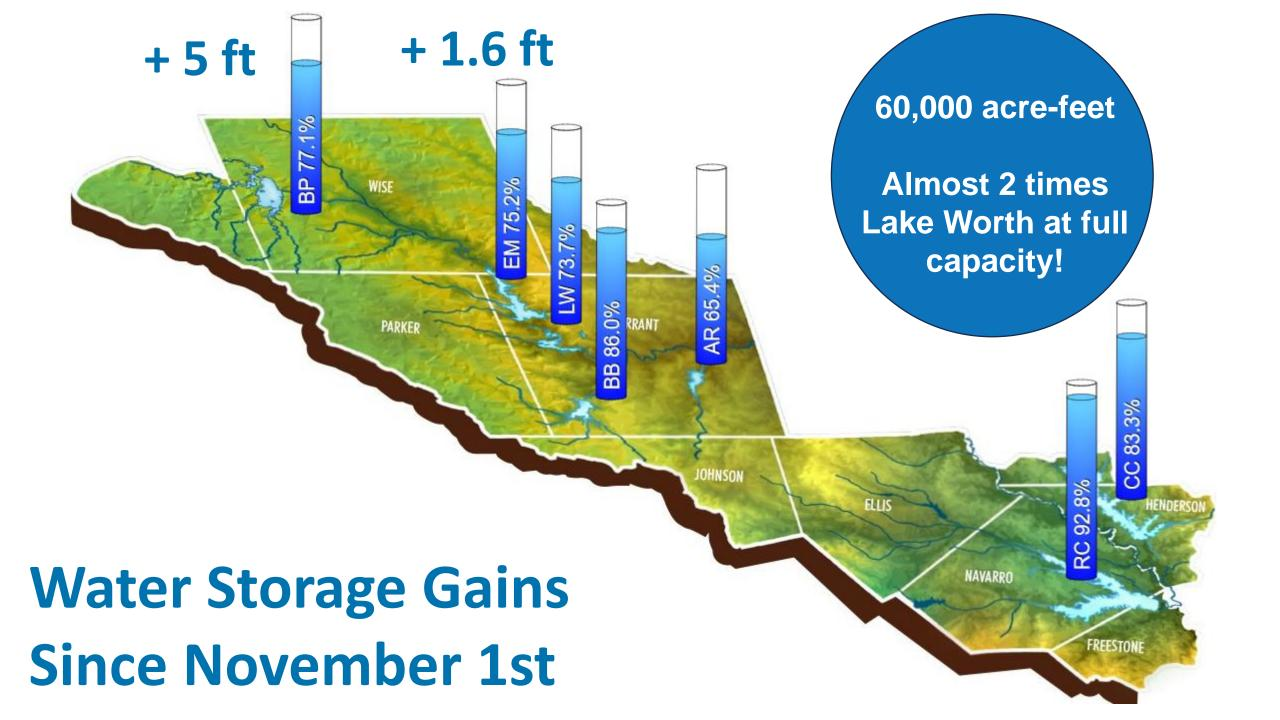
# PRESENTATION

Water Resources and Planning

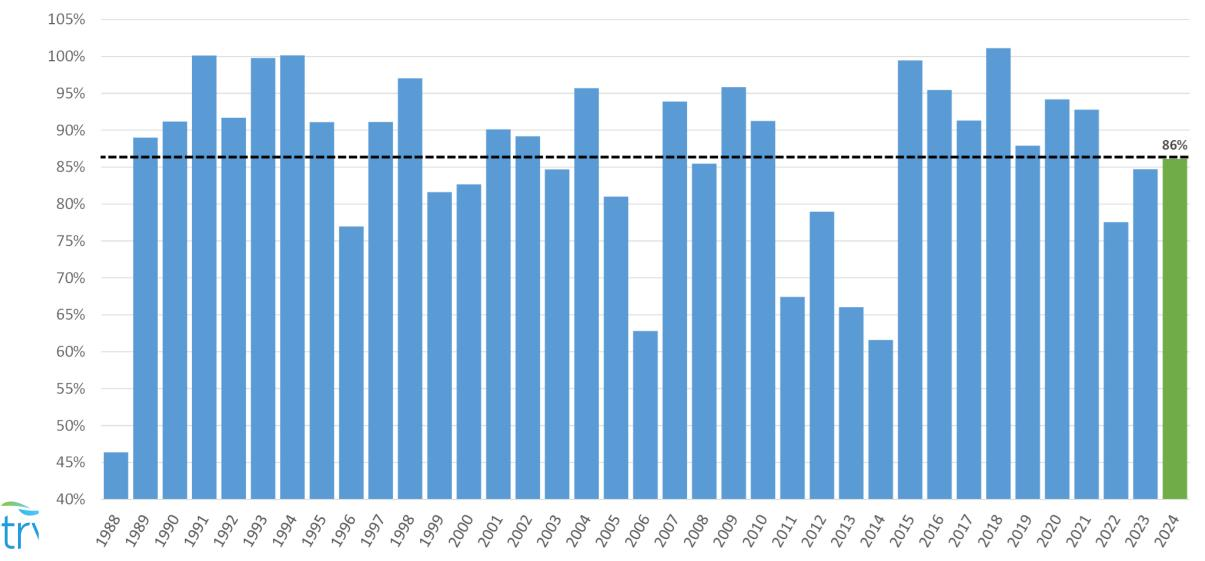
Rachel Ickert, Chief Water Resources Officer





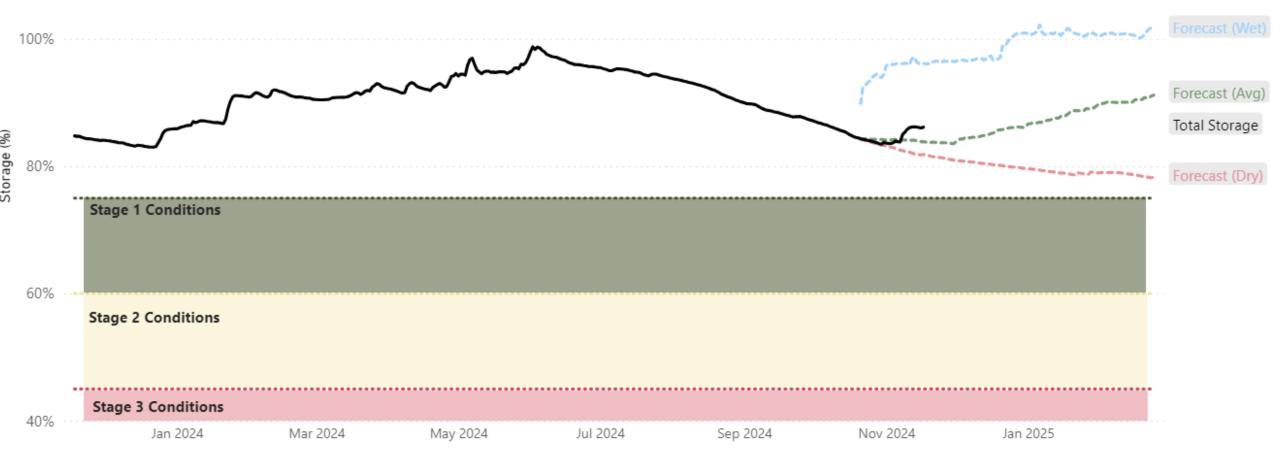


# Percent of Total Storage on November 17



\*1988 – All four TRWD reservoirs operational

# Historic and Projected Total Water Supply Storage



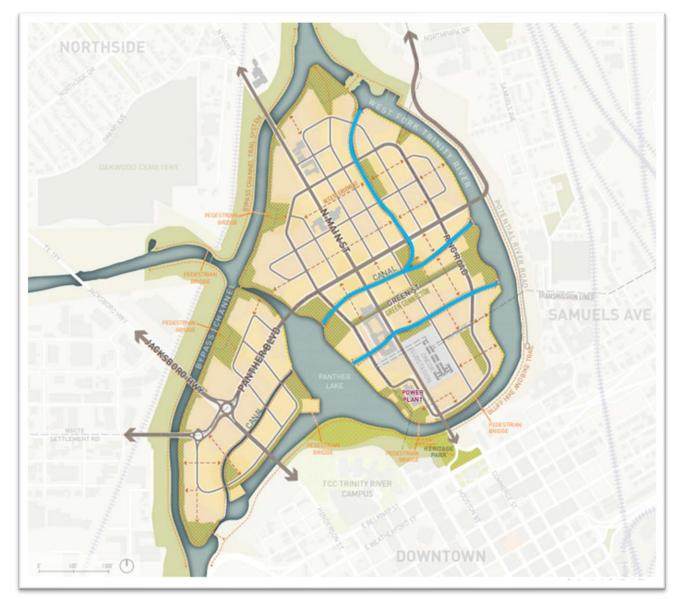
# PRESENTATION

Creation of Public Improvement District for Panther Island

Kate Beck, Central City Flood Control Program Director

# Panther Island Public Improvement District

November 19, 2024







# Panther Island PID

PIDs in Fort Worth

## Public Improvement Districts (PIDs)



**Public Improvement Districts (PIDs)** are defined geographical areas established to provide specific types of improvements or maintenance, which are financed by assessments against the property owners within the area.

PIDs provide the city with a development tool that allocates costs according to the benefits received. A PID can provide funding for supplemental services and improvements that meet the needs of the community, that could not otherwise be constructed or provided.

Chapter 372 of the Texas Local Government Code authorizes the creation of PIDs by cities. The owners of the properties in the defined PID area can request the City to form a PID through a petition, which may include the establishment of an Advisory Body. Once an Advisory Body is established, the property owners within the PID have control over the types of improvements, level of maintenance, and amount of assessments to be levied against the property owners.



## Panther Island PID PID vs. TIF

#### PID - Public Improvement District

- A special purpose district that allows a city or county to charge an assessment against property in the district
- Created by a municipality based on petition of property owners
- Commonly used to pay for improvements that are above the standards normally provided in an area

#### TIF - Tax Increment Financing District

- A special purpose district that is a way for municipalities to reinvest new tax revenue from developments back into the area where it originated
- Created by a municipality to stimulate new private investment and thereby increase real estate values
- Potential improvements include wider public infrastructure, utilities, public landscaping, lighting, environmental remediation, demolition, and historic facades etc

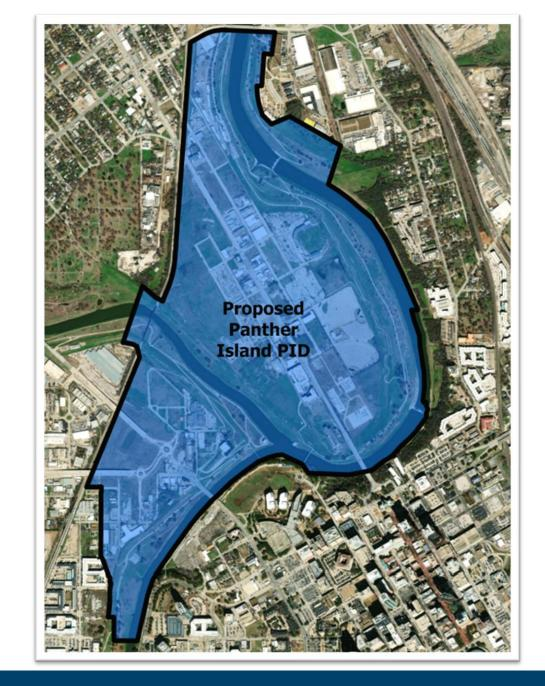


# **Recommendation #3: Establish an operating public improvement district (PID)** that funds and manages operations and maintenance for parks, public space, and canal public realm; clean and safe functions across Panther Island; and potentially unique ongoing/capital maintenance needs related to Panther Island infrastructure and water recreation.



# Panther Island PID

Proposed Boundary





Proposed Boundary





TRWD Assessment:						BUDGET FORECAST			
Private Taxable Value:         109,842,285         115,334,399         126,867,839         139,554,623         160,487,817           YoY Growth         5.00%         10.00%         10.00%         15.00%           Revenues         PRIVATE ASSESSMENTS         181,361 52.6%         190,429 53.3%         209,471 55.2%         230,419 57.1%         264,981 60.0%	i Duuyet	Public Participation? Yes	2026		2027	2028	2029	2030	
YoY Growth         5.00%         10.00%         10.00%         15.00%           TRWD Assessment:         PRIVATE ASSESSMENTS         181,361 52.6%         190,429 53.3%         209,471 55.2%         230,419 57.1%         264,981         60.0%		Tax Rate (Public)0.165							
TRWD Assessment:         Revenues           PRIVATE ASSESSMENTS         181,361 52.6%         190,429 53.3%         209,471 55.2%         230,419 57.1%         264,981 60.0%		Private Taxable Value							
PRIVATE ASSESSMENTS         181,361         52.6%         190,429         53.3%         209,471         55.2%         230,419         57.1%         264,981         60.0%			YoY Growth		5.00%	10.00%	10.00%	15.00%	
TRWD Assessment:						<b>r</b>			
	Accoccmont	PRIVATE ASSESSMENTS	181,361	52.6%	190,429	53.3% 209,471	55.2% 230,419	57.1% 264,981	60.0%
PUBLIC ASSESSMENTS 163,341 47.4% 166,608 46.7% 169,940 44.8% 173,339 42.9% 176,805 40.0%	Assessment.		162 244	47 40/	166,608	46.7% 169,940	44.8% 173,339	42.0%/ 176.905	40.09/
\$146,451 149,380 152,368 155,415 158,523	1/6/51			47.470		,			40.0%
<b>7140,471</b> <b>TCC</b> Assessment** 15,499 15,809 16,125 16,448 16,777	,140,431	TCC Assessment**				,	,		
CoFW Assessment**         663         676         690         703         717			· ·						
Tarrant County Assessment**         728         742         757         772         788		Tarrant County Assessment**	728		742		772	788	
CoFW Parks Department** 0 0 0 0 0		CoFW Parks Department**	0		0	0	0	0	
Other Public Assessment** 0 0 0 0 0		Other Public Assessment**	0		0	0	0	0	
**assessment based on appraised value (taxable value = 0)		**assessment based on appraised value (ta	xable value = 0)						
Total Budgeted Revenues         344,701         357,036         379,411         403,757         441,787		Total Budgeted Revenues	344,701		357,036	379,411	403,757	441,787	
General maintenance Use of Fund Balance 0 0 0 5,631 18,459	intenance	CP Use of Fund Balance	0		0	0	5,631	18,459	
Total Revenues Available for Use         344,701         357,036         379,411         409,388         460,246			244 704		257 020	070 444	400.200	400.040	
of canals, bridges,	bridaes.	Total Revenues Available for Ose	344,701		357,036	3/9,411	409,388	400,240	
Evidence Evidence		Evnenses							
green infrastructure,         Management Fee         115,000         34.9%         126,500         139,150         153,065         168,372	structure.	<i>C.</i> Management Fee	115.000	34.9%	126,500	139.150	153.065	168.372	
-Operation & Maintanence 110 000 33 3% 126 500 1/5 /75 167 296 192 391		Operation & Maintanence							
Iandscaping, specialty         Security         30,000         9.1%         33,000         36,300         39,930         43,923	. specialty		30,000	9.1%	33,000	36,300	39,930	43,923	
Marketing 15,000 4.5% 17,250 19,838 22,813 26,235		Marketing	15,000	4.5%	17,250	19,838	22,813	26,235	
lighting and trash         Public Events         10,000         3.0%         11,500         13,225         15,209         17,490	nd trash	Public Events	10,000	3.0%	11,500	13,225	15,209	17,490	
Reserve Funding 40,000 12.1% 10,000 10,000 0 0		Reserve Funding		12.1%	10,000	10,000	0	0	
pick-up         City Audit         3,000         0.9%         3,000	au	· ·							
City Administrative Fee (2.0%)         6,894         2.1%         7,141         7,588         8,075         8,836		City Administrative Fee (2.0%)	6,894	2.1%	7,141	7,588	8,075	8,836	
		T. L. D. J. L. L. J. T. M. M. S. M.	000.004						
Total Budgeted Expenses         329,894         334,891         374,576         409,388         460,246		Total Budgeted Expenses	329,894		334,891	3/4,5/6	409,388	460,246	
Contribution to Fund Balance 14,807 22,146 4,836 0 0		Contribution to Fund Balance	14 807		22 146	4 836	0	0	
		Contribution to Fund Balance	14,007		22,140	4,000	0	Ŭ	
Total Expenses 344,701 357,036 379,411 409,388 460,246		Total Expenses	344,701		357,036	379,411	409,388	460,246	
		· · · · · · · · · · · · · · · · · · ·	•		•	,	· ·	,	
Net Change in Fund Balance 14,807 22,146 4,836 -5,631 -18,459		Net Change in Fund Balance	14,807		22,146	4,836	-5,631	-18,459	
Estimated Fund Balance (BOY) 40,000 54,807 76,953 76,157 52,067		Estimated Fund Balance (BOY)	40,000		54,807	76,953	76,157	52,067	
Estimated Fund Balance (EOY) 54,807 76,953 81,788 70,526 33,608		Estimated Fund Balance (EOY)	54,807		76,953	81,788	70,526	33,608	
Reserve Requirement (16.67% of FY BE)         55,815         62,429         68,231         76,708         76,708		,	55,815		62,429	68,231	76,708	76,708	
Over (Under) Reserve(1,008)14,52413,557(6,181)(43,100)		Over (Under) Reserve	(1,008)		14,524	13,557	(6,181)	(43,100)	



Other Ft Worth PIDs

District	Rate		
<ul> <li>PID 1 – Downtown</li> </ul>	0.13		
<ul> <li>PID 6 – Park Glen</li> </ul>	0.155		
<ul> <li>PID 7 – Heritage</li> </ul>	0.145		
<ul> <li>PID 11 – Stockyards</li> </ul>	0.12		
PID 12 – Chapel Hill	0.18		
PID 14 – Trinity Bluff	0.10		
<ul> <li>PID 15 – Sun Valley</li> </ul>	0.24		
<ul> <li>PID 19 – Historic Camp Bowie</li> </ul>	0.10		
<ul> <li>PID 20 – East Lancaster Ave.</li> </ul>	0.266		
<ul> <li>PID 21 – Las Vegas Trail</li> </ul>	0.10		



Process & Timeline

Item	Date
PID Background Documents	
1. Draft PID boundary	July 2024
2. Draft Petition Documents	Oct 2024
PID Petition	
1. Property Owner Signatures	Dec 2024
2. Verification Process	March 2025
2. Execute Agreements with Exempt Entities	March 2025
First Public Hearing	
1. Hearing to Consider Establishment and Adopt Resolution Authorizing Establishment of the PID	April 2025
2. City sends TAD signed Resolution Establishing the PID	May 2025
Second Public Hearing	
1. Hearing to approve Service and Assessment Plan (SAP) and to Levy Assessment	Aug 2025



# Questions?



#### PRESENTATION

**TRWD Centennial Proclamations** 

Dan Buhman, General Manager

#### PRESENTATION

**Communications and Community Outreach Department Award** 

Mick Maguire, Chief Administrative Officer

## Agenda Item 13: Executive Session



### Agenda Item 14: Discuss and Consider Approval of General Manager Compensation Package for the Remainder of 2024 and 2025

Kathryn Long, Partner, Thompson & Horton, LLC Stephen Tatum, General Counsel



### Agenda Item 15: Consider Approval of Authorization to Acquire Real Property by Purchase for the Cedar Creek Wetland Project

Steve Christian, Real Property Director



## Agenda Item 16: Future Agenda Items



## Agenda Item 17: Schedule Next Board Meeting

December 17, 2024 at 9:00 AM



## Agenda Item 18: Adjourn



